
European Journal of Nutrition & Food Safety



14(10): 105-117, 2022; Article no.EJNFS.95569 ISSN: 2347-5641

# Assessment of Post-mortem Processing Methods on Quality and Shelf Life of Mutton

A. O. Akinwumi <sup>a\*</sup>, A. A. Odunsi <sup>a</sup>, S. G. Ademola <sup>a</sup>, T. Y. Adeniji <sup>a</sup>, M. A. Haruna <sup>a</sup>, S. J. Ayoola <sup>a</sup>, K. K. Arasi <sup>a</sup>, I. M. Samuel <sup>a</sup>, E. A. Ajiboso <sup>a</sup>, K. S. Ojo <sup>a</sup> and A. O. Musa <sup>a</sup>

<sup>a</sup> Animal Products and Processing Technology Unit, Department of Animal Nutrition and Biotechnology, Ladoke Akintola University of Technology, Ogbomoso, Oyo State, Nigeria.

# Authors' contributions

This work was carried out in collaboration among all authors. All authors read and approved the final manuscript.

#### Article Information

DOI: 10.9734/EJNFS/2022/v14i101288

Open Peer Review History: This journal follows the Advanced Open Peer Review policy. Identity of the Reviewers, Editor(s) and additional Reviewers, peer review comments, different versions of the manuscript, comments of the editors, etc are available here: <u>https://www.sdiarticle5.com/review-history/95569</u>

Original Research Article

Received: 25 July 2022 Accepted: 30 September 2022 Published: 30 September 2022

# ABSTRACT

This study was carried out to assess the influence of post-mortem processing methods on quality and shelf life of two breeds of sheep meat. A total of twelve sheep, six each from Balami and Ouda (two prominent breed of Sheep in Nigeria) were weighed, slaughtered and allotted to three processing methods which are scalding, singeing and skinning in a completely randomized experimental design in a 2 × 3 factorial arrangement (2 breeds and 3 post-mortem processing methods). The carcass characteristics, primal cuts, physico-chemical properties, sensory and microbial counts were assessed. The results showed that Ouda breed gave the highest (p<0.05) dressing % (36.43%), preferred (p<0.05) primal cuts in rounds (15.13%), Marbling score, lipid profile (Total cholesterol, LDL), and Lipid peroxidation, Balami sheep was however rated higher (p<0.05) in juiciness, tenderness and overall acceptability. The Scalded sheep had the highest dressing % (35.45%), with preferred marbling score (5.80), and microbial counts. The scalded samples were also the lowest (p<0.05) for crude Fiber, CF, total cholesterol (276.40 mg/dL) and LDL (183.89 mg/dL). Minimal exudate loses (cooking loss and drip loss) were recorded in singeing samples and was rated highest (p<0.05) with organoleptic properties. The microbial and fungi loads increased with the storage days. Conclusively, Ouda breed and Scalding method of post-mortem dressing gave the preferred values for optimum nutrients and shelf-life of sheep meat.

Keywords: Scalding; singeing; skinning; post-mortem; quality; shelf-life.

# 1. INTRODUCTION

Various approaches have been used to improve the quality of meat in response to consumers' demand of meat of high-eating quality. These include the, nutritional and feeding strategy [1], breeding aspect and animal welfare during transportation [2] and at slaughter [3]. "However, manv post-slaughter practices contribute significantly to the quality of meat, which in turn affect profits, functional properties, eating qualities and the acceptance of the meat by consumers" [4]. "These practices include the way in which the carcass is handled after slaughter, chilling, and other factors. Although some of these factors are being addressed, knowledge of those that influence meat quality at the distribution stage is scarce". One of the important steps in the post-slaughter handlings that affect meat quality is dressing.

Omojola and Adesehinwa [5] reported that processing method widely used for dressing animals carcass post-mortem are singeing, scalding and skinning. "Singeing of slaughtered animal is a major process by which fur on the skin of the animal are removed making the hides of the carcass ready for consumption" [6,7]. Scalding is the process of treating carcass with hot water or steam for efficient removal of the bristles by scraper [8,9]. Skinning is the removal of the carcass skin when a ring is made on the hind legs just above the hock with a sharp knife, followed by it being inserted into the leg skin and opening into the root tails and another from the pelvic of to the neck followed by the pulling of skin [8-10].

"Processing helps in producing varieties and convenient meat products to meet various lifestyle requirements, while preservation aided by processing extends the shelf-life of meat and meat products" [11]. The process of preservation commences after the whole period of dressing i.e Scalding, skinning, singeing, decapitation, evisceration etc. have been completed [5]. The aims of preservation methods are to inhibit the microbial spoilage and to minimize the oxidation and enzymatic spoilage. "Meat quality has been identified as the most critical factor in a highly competitive meat industry in which its profit lies" [12]. "Most researchers define it based on conformational and functional qualities" [13,14]. "Important technological meat quality attributes include colour, marbling, pH, tenderness, juiciness, and flavour" [15]. "Should these be affected, profitability would also be influenced negatively" [16]

"The shelf-life and quality of fresh meat are strongly influenced by initial meat quality, package parameters, and storage conditions" [17] "Meat is a good medium for bacterial growth, as shown by the numerous reports dealing with the influence of micro-organisms on the storage life of meat products. The main property that explains rapid microbial growth on meats is its composition: 75% water and many metabolites such as amino-acids, peptides, nucleotides, and sugars" [2]. "Microbiological organisms and biochemical reactions are the cause of spoilage of perishable food, particularly where fresh red meat is concerned. Spoilage begins right after slaughter and is hard to prevent because the responsible organisms are already present in the food. In live animals, the internal organs are virtually sterile. However, other parts of the animal, such as skins, hooves, and intestines, contain enormous numbers of bacteria" [18]. "Depending on the slaughter hygiene, these bacteria find their way onto the carcass or contaminate the meat during slaughterhouse operations. Skinning, scalding, evisceration, dressing and carcass transport are common Most contamination points. bacteria are transferred to the carcass via butchers' hands, tools, contact with equipment and through water, air, etc. The bacterial contamination of meat is not stopped after slaughtering. It is on-going during the operations that follow the slaughter process, such as meat cutting and meat processing" [18].

This present study is therefore aimed at assessing the quality and shelf life of mutton subjected to different processing methods.

# 2. MATERIALS AND METHODS

# 2.1 Experimental Site

The experiment was carried out at the Teaching and Research Farm and Department of Animal Nutrition and Biotechnology Laboratory of Ladoke Akintola University of Technology, Ogbomoso, Oyo State, Nigeria.

# 2.2 Experimental Animal

A total of twelve sheep, six Ouda sheep and six Balami sheep were purchased from a reputable ruminant animal market in Ibadan, Oyo State. The animals were purchased from Ibadan and it was transported to the Livestock unit of Teaching and Research Farm, Ladoke Akintola University of Technology, Ogbomoso where the animals were fed for two weeks to ensure animal stability and optimum condition before slaughtering. The experimental animal was scarified and processed using three different methods (Scalding, Skinning and Singeing)

#### 2.3 Slaughtering Procedure and Meat Preparation

Mutton used for this study were the muscles harvested from the carcasses of fattened lamb slaughtered by the halal method at the slaughterhouse of the Department of Animal Nutrition and Biotechnology, Ladoke Akintola University of Technology, Ogbomoso. Bleeding (without stunning) of the animals was done by severing both the carotid arteries and jugular veins followed by copious exsanguination. The slaughtered animals were conventionally skinned/singed/scalded and eviscerated (Fig. 1).

The following processing treatments were carried out;

- Scalding: Carcasses were scalded by pouring hot water on the carcass for the hair to loosen and scraped off with a hand metal scrapper designed for the purpose or blade until the carcass is clean as described by Omojola and Adesehinwa, [5]; Fasae et al. [8] and Apata [19].
- Skinning: "The pelts of the carcasses in this group were removed with a sharp scalpel, knife and scissors. A ring was made round one of the hind legs and the knife was

inserted under the skin of the leg to open it up, the same was done on the second leg. Another incision was made right from the pelvic up to the neck. The pelt was gradually pulled until it was removed as the procedure described" by Omojola and Adesehinwa, [5]; Apata [19].

- **Singeing:** Hairs of carcasses in this group were flamed off over burning fire made with firewood until all the hairs had been carefully burnt off with minimal damage to the skin as described by Okubanjo, [6]; Omojola and Adesehinwa, [5] and Apata [19].
- The carcasses were thoroughly washed and scrapped.

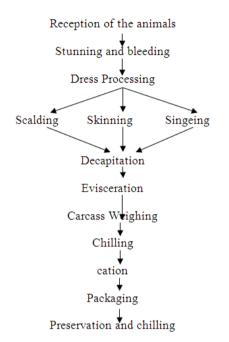
# 2.4 Data Collection

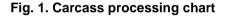
# 2.4.1 Carcass analysis

 Carcasses were eviscerated, decapitated and shanked. They were washed and split into two equal halve and further into primal cuts as described by Apata [19].

# 2.4.2 Physical properties

- **pH of meat:** The internal pH of the intact carcasses were examined at the loin muscle at the depth of 1 cm after 30 minutes postmortem according to the procedure described by Omojola and Adesehinwa, [5]; Apata [19] using a standardize pH meter.
- Raw meat colour: Raw meat colour was determined with visual method described by AMSA [20]. This was determined by examining the visual colour values based on colour intensity (redness) and homogeneity using a scale ranging from 1 – 8 with the higher score representing a more attractive and homogenous red colour.
- Meat marbling: The intramuscular fat (marbling) of the meat samples at the rib eye was scored subjectively based on the score described by USDA [21] but reported by Apata [22]. Rib eye muscle were displayed on a tray in the laboratory and the marbling status of meat was determined using the scale ranging from 1 – 10, where 1 corresponded to devoid and 10 corresponded to abundant.





**Drip loss:** This was measured by wrapping 10 g of meat samples (*semimembranosus muscle*) in a polyethylene bags. The bags were hung in a refrigerator at 2°C so that the exudates would not get in contact with the meat samples. The meat samples were removed after 48 hours and the surface moisture was dried with an absorbing paper and then re-weighed. The percentage (%) weight loss was recorded as the drip loss.

**Cooking loss:** Approximately 10 g of meat samples (*Semimembranosus muscle*) in a polyethylene bags and cooked in a water bath in the laboratory for 20 minutes. The meat samples were then removed and allowed to equilibrate to room temperature. The meat samples were reweighed and the percentage (%) change in weight was reported as cooking loss [23].

#### **2.5 Chemical Properties**

#### 2.5.1 Proximate properties

Proximate composition (Dry matter, Ash, crude protein, ether extract) was carried out according to AOAC [24].

#### 2.5.2 Lipid profile

Lipid profile was carried out for total cholesterol, high density lipoprotein, low density lipoprotein, triacylglycerol and lipid peroxidation by methods of AOAC [24].

#### 2.5.3 Sensory evaluation for meat

Ten (10) panelists comprising of both staffs and students of Ladoke Akintola University of Technology, Ogbomoso, Oyo State, evaluated the products for appearance and color, tenderness, texture, odour, taste, flavour, juiciness and overall acceptability according to AMSA [25] and Akinwumi and Odunsi [26].

# 2.5.4 Meat preservation / refrigeration / freezing

Every two weeks (for 4weeks), samples was evaluated for; Microbial assay; The swabs from the sample were taken to a laboratory where serial dilution, inoculation of diluents into sterile nutrient agar for incubation and catalyst test and gram staining for characterization and identification were conducted.

#### 2.5.5 Microbial analysis

Twenty-five grams of the mutton samples were put into 225 mL of 0.1 per cent buffered peptone water (diluent) and blended for 2 minutes. Serial dilutions were prepared by adding 1 ml of the previous dilution to 9 ml of the sterile diluents and homogenized in a stomacher for 2 minutes.

#### 2.5.6 Determination of total plate counts

1 mL of each dilution was added to a sterile Petri dish and Plate Count Agar (kept at o 45 C in a

water bath) added and mixed thoroughly. The preparations were then allowed to gel and were finally incubated at o 37 C for 24 hours and isolated distinct colonies were counted. Average counts obtained were multiplied by the dilution factor and expressed as colony forming unit per gram (cfu/g) [27].

# 2.6 Statistical Analysis

All data obtained were subjected to analysis of variance using SAS [28] where statistical significance was observed. The means were compared using the Duncan Multiple Range test of the same software.

# 3. RESULTS AND DISCUSSION

# 3.1 Results

# 3.1.1 Carcass characteristics and primal cuts

Table 1 showed that the breed effect favoured Ouda the highest (P<0.05) values for Eviscerated weight (46.95%), dressing percentage (36.43%), Leg round (15.13%), Loin(3.86%), and Rack(4.60%) ahead of the Balami breed. The result showed that there was no significant different across the parameters in the external offals. The result table also showed that the processing methods significantly (P<0.05) affects the carcass characteristics of the sheep with the skinning having the highest (P<0.05) value (43.43kg) for live weight and bled weight (98.16%) but lowest in eviscerated weight (37.32%) and dressing (32.25%). Scalding however had the highest for dressing weight (35.45%) and also for eviscerated weight (48.05%). Mutton processed through singeing and skinning had the highest value of leg round (14.61) and shoulder (7.14) respectively.

# 3.1.2 Chemical properties

Table 2 showed the breed effect and postslaughter processing methods on the chemical composition of mutton. It was observed the breed effect had no influence (p>0.05) on the proximate composition of mutton but all the parameters of lipid profile and peroxidation were significantly (p<0.05) influenced except the High Density Lipoprotein (HDL). Balami breed of sheep had higher (p<0.05) Total cholesterol (208.19 mg/dL), LDL (131.42 mg/dL) and lipid peroxidation (MDA) (9.87mm/L) values as compared to Ouda breed which had higher Triacylglycerol value of 100.00. The effect of processing methods on chemical composition of different breeds of sheep revealed Crude protein and fat contents were significantly (p<0.05) affected by dressing methods with the highest (p<0.05) in skinning methods. Values recorded for ash content in the meat samples were not significantly different among singeing and skinning dressing methods, though, a higher value was recorded for singed carcass which had 5.66 followed by skinned carcass which had the lowest value of 3.79%. Also, nitrogen content of the meat samples was significantly affected by dressing methods applied with scalding imposing highest value of 4.30%

As regards to lipid profile and peroxidation, the skinned carcass had highest (p<0.05) Total cholesterol (305.60mg/dL), and LDL (215.70 mg/dL) but lowest (p<0.05) in MDA (8.05) and HDL (64.53). High density lipoprotein (HDL) and triacylglycerol (TAD) were reported highest (p<0.05) in singed meat with values of 74.54 mg/dL and 133.40 mg/dL respectively but singed and skinned maintain same level of significant in their TAG and MDA was reportedly highest (p<0.05) with scalded but with no difference (p>0.05) with singeing method.

# **3.1.3 Physical properties**

Table 3 indicates the breed effect and postslaughter processing methods on the physical properties of mutton. The breed of sheep proved no significant difference (p>0.05) on the cooking loss, pH, and the color of meat but significant (p<0.05) difference was observed in its effect on the Drip loss and marbling of the muscle where Ouda breed had the highest (p<0.05) value of 3.05% and 3.00 respectively when compared with the drip loss percentage (1.96%) and marbling (1.93) of Balami breed.

Significant difference (p<0.05) was also observed in the post-slaughter processing method on all the examined physical properties of meat except that of pH. Skinning method expressed the highest significant (p<0.05) values on the cooking loss (35.83%), drip loss (2.70%), Marbling (5.20), and color (7.00). However, same level of significant (p>0.05) was observed between scalding and skinning on the drip loss and marbling while Singeing method had the least significant level (p<0.05) in the cooking loss (30.26%), drip loss (1.99%) and marbling (2.22).

# 3.1.4 Organoleptic properties

The result in Table 4 showed that there were no significant differences in the effect of breed on the organoleptic properties except for juiciness and tenderness. Balami breed however was rated significantly (p<0.05) highest in terms of Juiciness (6.03) and tenderness (5.27) while overall acceptability of both Ouda and Balami breeds was rated the same (p>0.05).

The different processing methods of mutton proved to have significant difference (p<0.05) in all the sensory properties. Singeing method of processing the mutton had the highest significant (p<0.05) values for overall acceptability (7.65), flavour (7.25), tenderness (5.20) and juiciness (6.65) and lowest for colour (4.20). Skinning appeared best (p<0.05) in colour (6.10) but poorest in overall acceptability (5.70). However, Scalding method closely followed the trend observed for Singeing when flavour, juiciness, tenderness and overall rating were assessed.

# 3.1.5 Microbial assay

The result presented in Table 5 showed that the breeds have no significant (P>0.05) effect on the mutton microbial count. However, Ouda breed had the lowest value of total bacteria count, TBC  $(4.83 \text{ cfu/g x } 10^6)$  and total coliform count, TCC  $(5.20 \text{ cfu/g x } 10^6)$ . The results also showed that the processing methods have significant (P<0.05) effect on the microbial count. Skinning method expressed the highest significantly (p<0.05) value of the mean TBC (5.36 cfu/g x  $10^{6}$ ), mean TCC (5.90 cfu/g x  $10^{6}$ ) and Total Yeast and Mold count, TYB (9.53 cfu/g x 10<sup>6</sup>). Mutton processed by scalding and singeing exhibited the same level of significance in the TCC while singeing had the lowest level of significance in terms of Total Bacteria Count  $(2.32 \text{ cfu/g x } 10^6).$ 

The storage period effect was also reported to possess significant (P<0.05) differences on the microbial count of mutton. TBC (4.40 cfu/g x  $10^6$ ), TCC (5.01 cfu/g x  $10^6$ ) and Total Yeast and Mold Count (6.53 cfu/g x  $10^6$ ) proved to have the least significant (p<0.05) value at 0days storage time when compared with mutton stored till 4weeks having highest level of significant (6.32

cfu/g x  $10^6$ , 7.25 cfu/g x  $10^6$  and 9.64 cfu/g x  $10^6$  respectively).

# 3.2 Discussion

# 3.2.1 Carcass

Carcass can be described as one that has a minimum amount of bone, a maximum amount of muscle and an optimum amount of fat [29]. This result was in line with that of Akinleye et al. [29] who reported in his research work that carcass traits of sheep were affected by breed of the sheep. The primal cut of the sheep was also influenced by the different processing methods, though the effect was guite much on the Balami breed; however the Ouda breed was also affected. This result is in agreement with the reports of Akwetey et al. [30] and Ijeoma et al. [31]. The authors reported that singling as a processing method affects the general carcass characteristics of sheep. It is therefore safe to believe that skinning as a processing technique has lesser or low negative effect on carcass. The primal cuts were also affected by the processing methods, with the animals processed via singeing methods having the best value for Back feet, leg round and loin.

The research work also pointed out the effect of processing methods on the carcass characteristics of the sheep with the skinning having the highest Bled weight value compared to the Scalding and Singeing; this may mean that the processing methods affect the carcass characteristics of the sheep. However, this does not totally agrees with the result of Mahgoub et al. [32], who reported in his work that Slaughter weight is the main factor influencing carcass composition and characteristics. This work also showed that the Ouda breed of sheep that was processed using the scalding processing technique had the overall best carcass characteristic, however the result is against the result gotten by Akinleye et al. [29], who also reported that Balami breed of sheep had the best performance potential for and carcass characteristics

# 3.2.2 Chemical properties

There is no significant (p<0.05) difference in the proximate composition of the two breeds of sheep that was subjected to the same

| Parameters    | Live<br>weight (%) | Bled<br>Weight<br>(%) | Eviscerate<br>d Weight<br>(%) | Dressing<br>(%)    | Back Feet | Front<br>Feet | Leg Round          | Shoulder          | Loin              | Rack              |
|---------------|--------------------|-----------------------|-------------------------------|--------------------|-----------|---------------|--------------------|-------------------|-------------------|-------------------|
| Breed         |                    |                       |                               |                    |           |               |                    |                   |                   |                   |
| Balami        | 40.82              | 93.39                 | 41.56 <sup>b</sup>            | 34.37 <sup>b</sup> | 1.45      | 0.73          | 11.10 <sup>⊳</sup> | 5.92              | 2.62 <sup>b</sup> | 2.34 <sup>b</sup> |
| Ouda          | 33.5               | 92.15                 | 46.95 <sup>a</sup>            | 36.43 <sup>a</sup> | 1.33      | 1.33          | 15.13 <sup>a</sup> | 5.70              | 3.86 <sup>a</sup> | 4.60 <sup>a</sup> |
| SEM           | 3.21               | 2.13                  | 2.01                          | 1.23               | 2.45      | 0.27          | 0.23               | 0.23              | 0.23              | 0.24              |
| Processing Me | ethods             |                       |                               |                    |           |               |                    |                   |                   |                   |
| Scalding      | 34.58 <sup>°</sup> | 92.32 <sup>b</sup>    | 48.05 <sup>a</sup>            | 35.45 <sup>a</sup> | 1.45      | 1.02          | 12.13 <sup>⊳</sup> | 4.05 <sup>°</sup> | 3.18              | 3.76 <sup>a</sup> |
| Singeing      | 38.46 <sup>b</sup> | 93.34 <sup>b</sup>    | 42.58 <sup>b</sup>            | 32.25 <sup>b</sup> | 1.48      | 0.97          | 14.61 <sup>a</sup> | 6.95 <sup>b</sup> | 3.23              | 3.20 <sup>b</sup> |
| Skinning      | 43.43 <sup>a</sup> | 98.16 <sup>ª</sup>    | 37.32 <sup>c</sup>            | 31.25 <sup>°</sup> | 1.15      | 0.92          | 10.06 <sup>c</sup> | 7.14 <sup>a</sup> | 2.76              | 2.30 <sup>c</sup> |
| SEM           | 3.21               | 1.23                  | 2.03                          | 1.42               | 2.04      | 0.23          | 0.52               | 0.34              | 0.26              | 0.42              |

Table 1. The breed effect and post-slaughter processing methods on the on carcass and primal cuts and external offal of mutton

Table 2. The breed effect and post-slaughter processing methods on the chemical composition of mutton

| Parameters   | Moisture | Crude<br>Protein   | Crude<br>Fat       | Ash               | NFE               | Total<br>Cholesterols<br>(mg/dL) | Triacylglyceride    | High<br>Density<br>Lipoprotein<br>(mg/dL) | Low Density<br>Lipoprotein<br>(mg/dL) | Alondialdehyd<br>mm/L) |
|--------------|----------|--------------------|--------------------|-------------------|-------------------|----------------------------------|---------------------|---|---------------------------------------|------------------------|
| Breed        |          |                    |                    |                   |                   |                                  |                     |   |                                       |                        |
| Balami       | 69.10    | 20.26              | 7.56               | 1.72              | 1.26              | 208.19 <sup>a</sup>              | 74.30 <sup>b</sup>  | 61.91                                     | 131.42 <sup>a</sup>                   | 9.87 <sup>a</sup>      |
| Ouda         | 70.71    | 20.84              | 6.08               | 1.57              | 1.31              | 160.00 <sup>b</sup>              | 100.00 <sup>a</sup> | 59.39                                     | 80.19 <sup>b</sup>                    | 6.13 <sup>b</sup>      |
| SEM          | 3.56     | 1.23               | 0.87               | 0.12              | 0.43              | 4.23                             | 3.65                | 2.42                                      | 2.34                                  | 2.10                   |
| Processing n | nethods  |                    |                    |                   |                   |                                  |                     |   |                                       |                        |
| Scalding     | 28.54    | 55.91 <sup>°</sup> | 7.45 <sup>°</sup>  | 3.79 <sup>°</sup> | 4.30 <sup>a</sup> | 276.40 <sup>°</sup>              | 107.82 <sup>b</sup> | 70.95 <sup>b</sup>                        | 183.89 <sup>b</sup>                   | 11.57 <sup>a</sup>     |
| Singeing     | 20.12    | 60.43 <sup>b</sup> | 11.62 <sup>b</sup> | 5.66 <sup>a</sup> | 2.27 <sup>b</sup> | 282.28 <sup>b</sup>              | 133.40 <sup>ª</sup> | 74.54 <sup>a</sup>                        | 181.06 <sup>b</sup>                   | 11.05 <sup>ª</sup>     |
| Skinning     | 16.98    | 63.51 <sup>ª</sup> | 13.88 <sup>a</sup> | 5.00 <sup>a</sup> | 0.55 <sup>c</sup> | 305.60 <sup>a</sup>              | 127.00 <sup>a</sup> | 64.53 <sup>°</sup>                        | 215.70 <sup>a</sup>                   | 8.05 <sup>b</sup>      |
| SEM          | 1.43     | 2.03               | 1.52               | 1.02              | 0.23              | 4.54                             | 2.87                | 2.32                                      | 2.34                                  | 2.04                   |

CHO – Cholesterols, TAG – Triacylglycerol, HDL – High Density Lipoprotein, LDL – Low Density Lipoprotein, MDA – Malondialdehyde.

| Table 3. The breed effect and | l nost-slaughtor procesin    | a mathada an nh | voical proportion of mutton |
|-------------------------------|------------------------------|-----------------|-----------------------------|
| Table 5. The breed effect and | i pusi-siaugiilei piucessiii | y memous on ph  |                             |

| Parameters | Cooking Loss (%)   | Drip Loss (%)     | рН   | Marbling          | Colour            |
|------------|--------------------|-------------------|------|-------------------|-------------------|
| Breed      |                    |                   |      |                   |                   |
| Balami     | 33.26              | 1.96 <sup>b</sup> | 5.58 | 1.93 <sup>b</sup> | 6.47              |
| Ouda       | 31.21              | 3.05 <sup>ª</sup> | 5.62 | 3.00 <sup>a</sup> | 6.50              |
| SEM        | 0.29               | 0.25              | 0.22 | 0.26              | 0.22              |
| Processing |                    |                   |      |                   |                   |
| Scalding   | 32.12 <sup>b</sup> | 2.65 <sup>a</sup> | 5.70 | 5.80 <sup>a</sup> | 5.40 <sup>b</sup> |
| Singeing   | 30.26 <sup>°</sup> | 1.99 <sup>b</sup> | 5.49 | 2.22 <sup>b</sup> | 7.30 <sup>a</sup> |
| Skinning   | 35.83 <sup>a</sup> | 2.70 <sup>a</sup> | 5.61 | 5.20 <sup>a</sup> | 7.00 <sup>a</sup> |
| SEM        | 2.01               | 0.21              | 0.41 | 0.21              | 1.32              |

# Table 4. The breed effect and post-slaughter processing methods on organoleptic properties of mutton

| Parameters              | Colour            | Flavour           | Juiciness         | Tenderness        | Overall Acceptability |
|-------------------------|-------------------|-------------------|-------------------|-------------------|-----------------------|
| Breed                   |                   |                   |                   |                   |                       |
| Balami                  | 5.33              | 5.87              | 6.03 <sup>a</sup> | 5.27 <sup>a</sup> | 6.90                  |
| Ouda                    | 5.10              | 6.25              | 5.55 <sup>b</sup> | 3.90 <sup>b</sup> | 6.30                  |
| SEM                     | 0.29              | 0.25              | 0.22              | 0.26              | 0.22                  |
| <b>Processing Metho</b> | ds                |                   |                   |                   |                       |
| Scalding                | 5.85 <sup>b</sup> | 5.50 <sup>b</sup> | 5.70 <sup>b</sup> | 6.57 <sup>a</sup> | 6.70 <sup>b</sup>     |
| Singeing                | 4.20 <sup>c</sup> | 7.25 <sup>a</sup> | 6.65 <sup>a</sup> | 6.60 <sup>a</sup> | 7.65 <sup>a</sup>     |
| Skinning                | 6.10 <sup>a</sup> | 5.05 <sup>b</sup> | 5.10 <sup>b</sup> | 5.45 <sup>b</sup> | 5.70 <sup>°</sup>     |
| SEM                     | 0.41              | 0.36              | 0.31              | 0.37              | 0.32                  |

| Parameters         | Mean Total Bacteria Count cfu/g x<br>10 <sup>6</sup> | Mean Total Coliform Count<br>cfu/g x 10 <sup>4</sup> | Meat Total Yeast and Mould Count cfu/g x 10 <sup>3</sup> |
|--------------------|--|--|--|
| Breed              |  |  |  |
| Balami             | 5.53   | 5.23   | 4.23   |
| Ouda               | 4.83   | 5.20   | 4.30   |
| SEM                | 0.32   | 0.41   | 0.29   |
| Processing methods |  |  |  |
| Scalding           | 3.40 <sup>b</sup>                                    | 4.50 <sup>c</sup>                                    | 6.53 <sup>°</sup>  |
| Singeing           | 2.32 <sup>c</sup>                                    | 5.25 <sup>b</sup>                                    | 8.40 <sup>b</sup>  |
| Skinning           | 5.36 <sup>a</sup>                                    | 5.90 <sup>a</sup>                                    | 9.53 <sup>ª</sup>  |
| SEM                | 0.34   | 0.21   | 0.45   |
| Storage            |  |  |  |
| 0 day              | 4.40 <sup>b</sup>                                    | 5.01 <sup>b</sup>                                    | 6.53 <sup>b</sup>  |
| 4 weeks            | 6.32 <sup>ª</sup>                                    | 7.25 <sup>ª</sup>                                    | 9.64 <sup>a</sup>  |
| SEM                | 0.34   | 0.21   | 0.45   |

# Table 5. The breed effect, post-slaughter processing methods and storage time on the microbial counts of mutton

processing methods. The low value of moisture content for singed carcass was expected since flame would have evaporated some moisture in the carcass during processing. The higher value recorded by the skinned carcass could be as a result of the skin removal method applied, as no heat was applied in processing the carcass. Singing processing method recorded the highest value of Ash content, this finding was in line with [33] who reported that flaming of meat increases its ash content. Skinned meat had highest level of crude protein, due to the fact that high heat and thorough washing which would have denatured the protein, hence, crude protein content was intact. Also, the collagen and myofibrilla contents which are protein content was not distorted [10].

Crude fat content was significantly (p<0.05) highest in skinned carcass with value13.88 due to the fact that skinned meat did not undergo intensive heat treatment. therefore the subcutaneous fat content were not altered by the intensity of the heat treatment, while the variations in temperature of the thermal treatments applied may be responsible for fat losses observed in the other processing methods due to the degradation of the fatty acid by heat treatment. This finding disagreed with the findings of [34] that reported lower fat content in meat samples prepared with hot water. "Meat composition, especially its fat content combined with specific heat treatment methods is among the factors that mostly affect the final quality of meat products" [35]. Thermal treatment can cause undesirable changes such as loses of essential fatty acids (FA), mainly due to lipid oxidation, reducing the nutritive value of meat

"Cholesterol level is higher in skinned meat and lowest in scalded meat. There is a need to reduce the cholesterol of meat producing animals, as consumers in many countries are demanding less cholesterol in their meat, mainly for reasons of the perceived benefits to health" [36, 37]. Ouda breed of sheep had preferred lipid profile content (Total cholesterol), however this might related or influenced by the nutritional status the particular breed was exposed to during the rearing phase prior to purchase and slaughter. Skinned meat had the highest Crude fat, Cholesterol, Triacylglycerol and Low density lipoprotein. The result obtained on chemical composition of meat samples from three processing methods were in agreement with those reported by [5].

#### 3.2.3 Organoleptic properties

Omojola et al. [5] had earlier reported that meat acceptability is often based on attractive colour, desirable flavor in the first instance, and on the interaction effects of tenderness, juiciness and texture of a particular meat as evaluated by consumers. The skinned meat was favourably disposed with the colour of the meat probably due to the brightness since it has not undergone pre-heating/cooking. However, the ratings for colour in this study contradicted the findings of Apata et al. [34] and Omojola and Adesehinwa [5] but other organoleptic parameters were in line with their reports. Smoky flavour impacted on the meat by singeing process done with wood which might have transferred flavourful volatile acids in the smoke into the meat as well as the coagulation of protein in singed meat. Also, singed meat and closely followed by scalded were rated higher for tenderness and juiciness due to the fact that heat applied to the carcasses might have ruptured the collagen and connective tissues of the muscle thereby rendering it more tenderer and the fact that protein higher in singed meat juiciness score was increased hence, higher acceptability score [34].

#### 3.2.4 Microbial

The mean total bacteria count and coliform count obtained in this study were below the Nigeria Agency for Drug Administration and Control (NAFDAC) recommendation. The standard recommended by NAFDAC for public health is between  $5.0 \times 10^6$  and  $1.0 \times 10^6$  cfu/g. The meat obtained in this study was fit and safe for consumption except the one stored for 4weeks and processed by skinning. Coliforms are indicator organisms signifying contamination of the product by faecal matter [38].

The variation obtained during 4weeks of storage for bacteria count, coliform count, mold and veast count might be attributed to the freezing effect that allow thrive of mesophiles and psychotrophs in which higher bacteria, coliform count and mold and yeast count were obtained before freezing. This agrees with the report of Taiwo et al. [38] that the kind and number of microorganisms found on frozen fish depend on freezing temperature during storage and severity of freezing process with respect to lethality to microorganisms. Most food spoilage microorganism grow rapidly to temperatures above 10°C while some food poisoning organisms grow slowly between 4.4°C and -9.4°C

provided the food is not solidly frozen [39]. "These organisms will not produce food poisoning or disease but even below -3.9°C cause the deterioration of the food quality. Below 9.4°C there is no significant growth of microorganisms in the food and there is a gradual reduction in their numbers due to slow death. But complete death of all the microorganisms does not occur merely due to low temperatures and when the food is thawed multiplication there can be a rapid of microorganisms" [39]. The bacteria identified are a matter of public health importance that the presence of bacteria capable of causing food poisoning and/or infection be eliminated in animal product through improved handling processes.

# 4. CONCLUSION AND RECOMMENDA-TION

Ouda breed was preferred for dressing percentage, primal cuts and lipid profile. Balami had better organoleptic parameters but no significance was observed for microbial counts. dressina Scalded meat had the highest percentage, with preferred marbling, CF, CHO, LDL, and microbial counts. Singeing was preferred for drip and cooking losses and also with the organoleptic properties. Moreover, four weeks of storage increased the microbial load hence natural antioxidants are hereby recommended while storing.

# ETHICAL APPROVAL

As per international standard or university standard written ethical approval has been collected and preserved by the author(s).

# COMPETING INTERESTS

Authors have declared that no competing interests exist.

# REFERENCES

- 1. Andersen HA, Oksbjerg N, Young JF, Therkildsen M. Feeding and meat quality – a future approach. Meat Sci. 2005;70:543-55.
- Rani ZT, Hugo A, Hugo CJ, Vimiso P, Muchenje V. Effect of post-slaughter handling during distribution on microbiological quality and safety of meat in the formal and informal sectors of South Africa: A review. South African Journal of Animal Science. 2017;47(3):255 – 267.

- 3. Muchenje V, Dzama K, Chimonyo M, Strydom PE, Raats JG. Meat quality of Nguni, Bonsmara and Aberdeen Angus steers raised on a natural pasture in the Eastern Cape, South Africa. Meat Sci. 2008;9:20-28.
- Adzitey F, Huda N. Effects of postslaughter carcass handling on meat qualit. Pakistan Veterinary Journal. 2012;32:161-164.
- Omojola B, Adesehinwa AOK. Meat characteristics of scalded, signed and conventionally dressed rabbit carcasses. World Journal of Zoology. 2006;1(1):24 -29.
- Okubanjo, AO. Meat Characteristics of Singed and Conventionally dressed Chevon Carcasses. Journal of Food Science Technology. 1997;34(6):494–497.
- 7. Anderson MJ. Identification of proteins and biological processes associated withtenderness in beef muscle. Lowa, Ames.: PhD Diss. Lowa State Univ; 2011.
- Fasae OA, Adu IF, Aina ABJ, Dipeolu, MA. Growth performance, carcass characteristics and meat sensory evaluation of West African dwarf sheep fed varying levels of maize and cassava hay. Tropical Animal Health Production. 2011; 43: 503-510.
- Adeniji YA, Alhidary IA, Abidoye AJ..Effect of Different Dressing Methods on the Carcass Characteristics, Chemical Composition and Organoleptic Properties of Meat from Traditionally Managed West African Dwarf Sheep. Egyptian Journal of Veterinary Sciences. 2019; 50(2):135-144.
- Omojola AB, Apata SE, Fagbuaro SS Comparison of skinning versus Scalding and singeing: Effect of temperature, pH, and meat quality in goat. Animal sciences Advances. 2012;2(9):740 – 748.
- Vasilev D, Djordjević V, Karabasil N, Dimitrijević M, Petrović Z, Velebit B, Teodorović V. Inulin as a prebiotic and fat replacer in meat products. Theory and Practice of Meat Processing. 2017;2(2): 4-13.
- Robles R, Vannin L, Alvarez R. Quality beef schemes and consumer perception. In Proceedings of the 113th EAAE Seminar, 3-6 September 2009, Chania, Crete, Greece; 2009.
- Warriss PD. Meat science, an introductory text. CAB International, Cambridge University Press, Cambridge; 2000.

- Zhang JJ, Xu DP, Li Y, Meng X, Zhou T, Li H. Natural antioxidants in foods and medicinal plants; Extraction, assessment and resources. International Journal Mol Science. 2017;18:96.
- 15. Muchenje V, Dzama K, Chimonyo M, Strydom PE, Raats JG. Relationship between pre-slaughter stress responsiveness and beef quality in three cattle breeds. Meat Sci. 2009;81:653-657.
- Grunert K G, Jensen LB, Brunsø K. Consumer perception of meat quality and implications for product development in the meat sector - A review. Meat Science. 2004; 66(2):259-272.
- 17. Zhao Y, Wells JH, McMillin KW. Applications of dynamic modified atmosphere packaging systems for fresh red meats: A review. Journal of Muscle Foods. 1994; 5, 299–328.
- FAO. Meat Processing Technology. Meat processing technology for small – to medium –scale producers. Asia. 2010 Available on:http://www.fao.org/docrep/010/ai407e/A I407E00.htm#Contents
- 19. ES. Effect Apata of Post-Mortem processing and Freezing on Water Holding Warner Bratzler Value and Capacity, Composition of Chemical Chevon. of American Journal Research Communication. 2014; 2 (4): 100 - 112.
- 20. AMSA. Meat Colour Measurement Guidelines. American Meat Science Association, Champaign, Illinois USA. 2012
- USDA. Official United States Standard for grades of carcass beef. Agric. Marketing Serv. USDA, Washington, DC. USA. 1997
- 22. Apata ES. Quality attributes of Red Sokoto buck meat as influenced by Post-slaughter processing methods. Ph.D Thesis, Department of Animal Science. University of Ibadan, Nigeria. 2011
- 23. Malgorzata Š, Kazimierz L, Henry KK, Jerry W, Leszek G, Joanna Z, Arkadiusz Z, Karek K, Piotr S, Edyta R. The effect of cattle genotype on texture of selected muscle during post-mortem ageing. *Electronic Journal of Polish Agricultural University, Food Science and Technology*. 2005; 8(3): 1-9.
- AOAC. Official Methods of Analysis. 21<sup>st</sup>
  Ed. Arlington, Virginia. Association of Official Analytical Chemists; 2019.
- 25. AMSA. Research Guidelines for Cookery, Sensory Evaluation and Instrumental

Measurements of fresh meat. 2<sup>nd</sup> Ed. National Livestock and Meat Board, Chicago, IL, USA. 2015

- 26. Akinwumi AO, Odunsi AA. Meat quality of broiler chicken as affected by strain, age at slaughter and immobilization methods. International Journal of Science and Research (IJSR). 2016;5(9):1318-1324.
- 27. Fawole MO, Oso BA. Laboratory Manual of Microbiology. Revised Edition, Spectrum Books, Ibadan. 2001.
- SAS (2002) Statistical Analysis System.
  SAS Stat. version 9 SAS Institute Inc. Garry, NC, USA.
- 29. Akinleye SB, Afolabi KD, Luka JS. Performance and Carcass Characteristics of Four Breeds of Rams in Nigeria under Fattening Condition. Journal of Meat Science and Technology. 2019;7(4):31-37.
- 30. Akwetey WY, Eremong DC, Donkoh A.. Chemical and Nutrient Composition of Cattle Hide ("Welle") Using Different Processing Methods, Journal of Animal Science Advances. 2013; 3(4):176-180.
- Ijeoma L, Ogbonna P, Donatus EI. Effects of various methods of singeing on the heavy metal proximate and sensory properties of singed cowhide (Ponmo). Archives of Applied Science Research. 2015; 7 (4):44-50
- Mahgoub O, Lu CD, Hameed MS, Richie A, Al-Halhali AS, Annamalai K. Performance of Omani goats fed diets containing various metabolizable energy densities. Small Ruminant Research. 2005; 58:175-180.
- Ikeme AI. Meat Science and Technology A Comprehensive Approach. Africana FEP Publishers Ltd; Onitsha, Nigeri; 1990.
- Apata E. S. Omojola AB, Eniolorunda OO, Joel EO. Physicochemical, Histological and Organoleptic Evaluation of Red-Sokoto (Maradi) Buck Meat as affected by Carcass Dressing Methods. Macedonian Journal of Animal Science. 2021;11(1–2): 25–32.
- 35. Alfaia CMM, Alves SP, Lopes AF, Fernandes MJE, Costa ASH, Fontes CMGA, Castro MLF, Bessa RJB, Prates JAM. Effect of cooking methods on fatty acids, conjugated isomers of linoleic acid and nutritional quality of beef intramuscular fat. Meat Science. 2010;84:769-777.
- 36. Ponte PIP, Mendes I. Quaresma M, Aguiar MNM, Lemos JPC, Ferreira LMA, Soares MAC, Alfaia CM, Prates JAM, Fontes CMGA. Cholesterol levels

and sensory characteristics of meat from broilers consuming moderate to high levels of alfalfa. Poultry Science. 2004;83(5): 810-814.

- Ansah PO, Besiwah EK, Bonah E, Amagbloh FK. Non-meat ingredients in meat products: A scoping review. Apllied Food Research. 2022;2(1):1-8.
- Taiwo IO, Olopade OA Bamidele NA. Microbial load of some imported frozen fish species in Lagos, Nigeria. Nigerian Journal of Animal Production. 2017;44(3): 152–160.
- Sivasanker B. Prentice-hall of india private limited. Food Processing and Preservation. 2005;1-360.

© 2022 Akinwumi et al.; This is an Open Access article distributed under the terms of the Creative Commons Attribution License (http://creativecommons.org/licenses/by/4.0), which permits unrestricted use, distribution, and reproduction in any medium, provided the original work is properly cited.

> Peer-review history: The peer review history for this paper can be accessed here: https://www.sdiarticle5.com/review-history/95569